

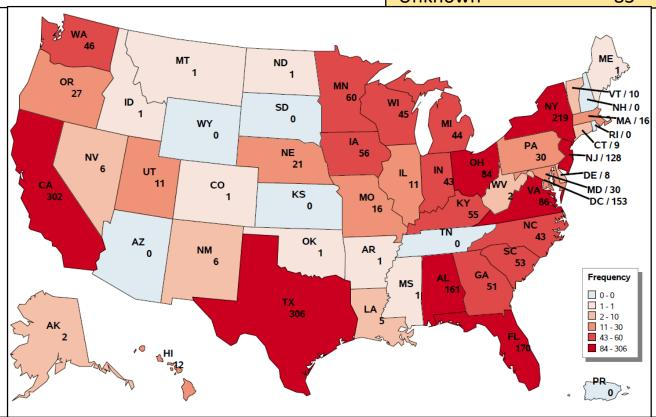
Sites Open: >100

\*Second Infection in 114 (6%)

\*Infection after Vaccination in 280 (12%)

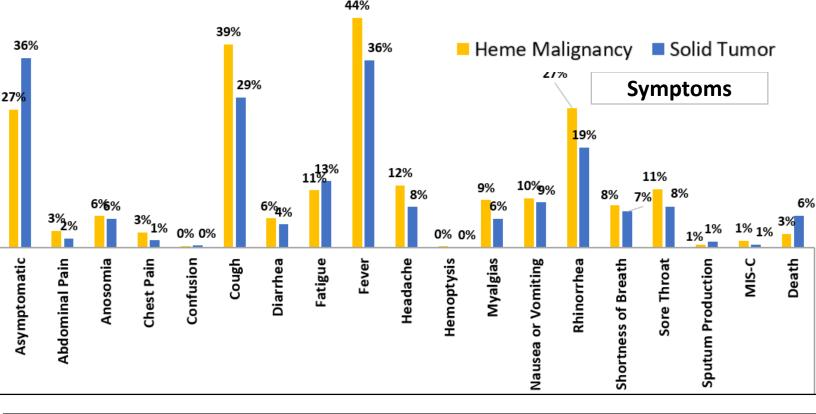
	X						
	C	Cancer Diagnoses					
2000							
1500							
1000	1533			ı			
500			806		138		
0 -					138	52	
	Heme	So	lid Tun	nor	Allogeneic HCT	Autologous HCT	

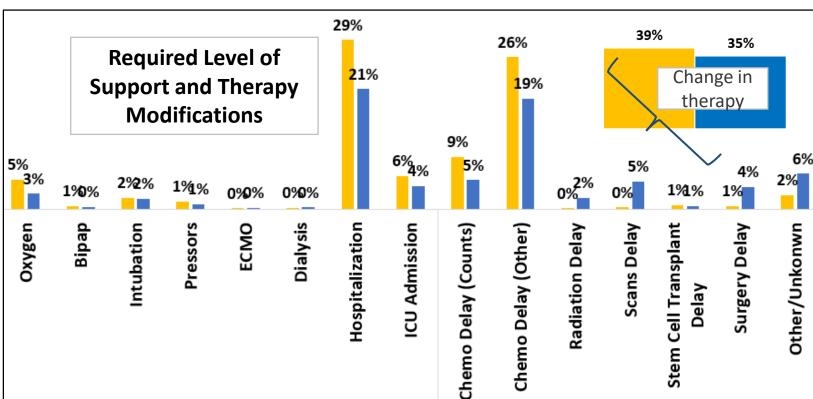
Sociodemographics								
Age: Median (Range)	11y (0-39)							
	N	%						
Gender								
Female	1007	43%						
Race / Ethnicity								
Non-Hispanic White	1004	43%						
Hispanic or Latino	846	36%						
Black	265	11%						
Asian	97	4%						
Other/Unknown	127	5%						
Insurance								
Public/Uninsured	1253	54%						
Private	1003	43%						
Unknown	83	4%						



\*To report cases or find previous versions of this report and FAQs, visit:

https://www.uab.edu/medicine/icos/icos-research/the-pocc-report





Death (n=90, 4%)					
Age: Median (Range)	15	(1-39)			
Heme	41	46%			
Relapsed	54	60%			
Male	49	55%			
Non-Hispanic White	31	34%			
Hispanic	36	40%			
Public/Uninsured	55	61%			

Median Symptom
Duration (of Those
with Symptoms

Overall: 5d (1-90) Heme: 5d (1-90) Solid: 4d (1-60)

Co-Infections				
	N	%		
Bacterial	86	4%		
Fungal	15	1%		
Viral	90	4%		